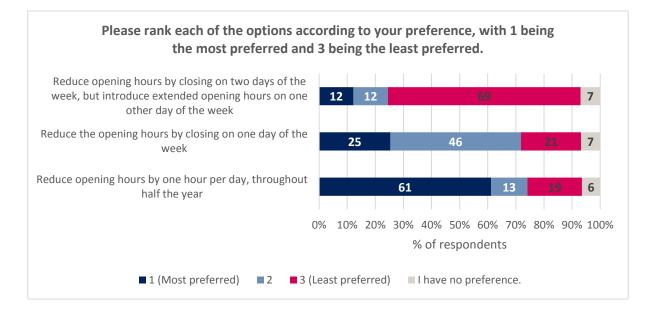


Proposal for changes to the Household Waste & Recycling Centre

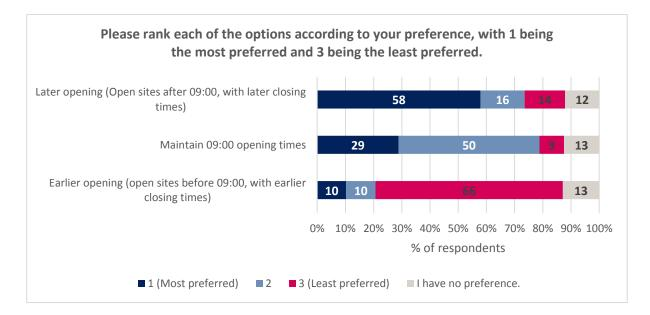
Overall 935 respondents completed this survey. The survey was opened on 12 of April and closed on 25 of May 2016.

Section 1: The Proposals

• Please rank each of the options according to your preference, with 1 being the most preferred and 3 being the least preferred. Please indicate if you have no preference by selecting the option below the statements: Respondents: 881



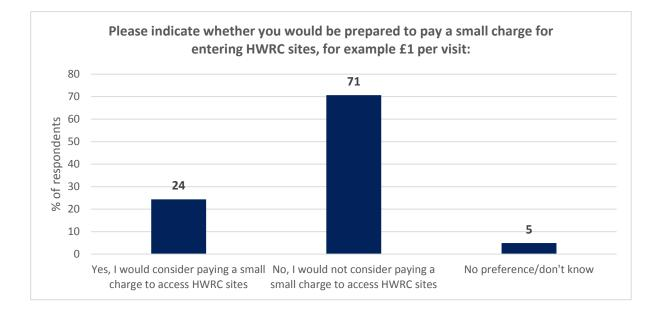
• Please rank each of the options according to your preference, with 1 being the most preferred and 3 being the least preferred. Please indicate if you have no preference by selecting the option below the statements: Respondents: 862





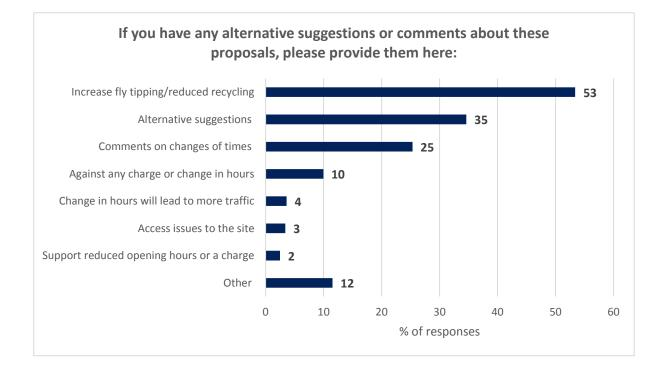
Section 2: Charging for access to the HWRC sites

 Please indicate whether you would be prepared to pay a small charge for entering HWRC sites, for example £1 per visit: Respondents: 927



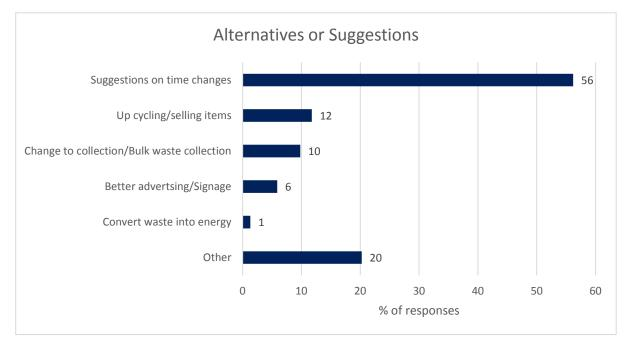
Section 3: Further comments

 If you have any alternative suggestions or comments about these proposals, please provide them here: Respondents: 442





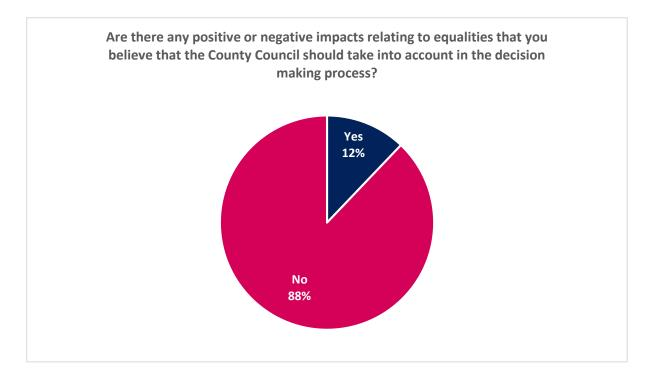
• If respondents had an alternative suggestions these comments were broken down further and that breakdown is listed below. Respondents: 153



For a full list of comments please see Appendix 1.

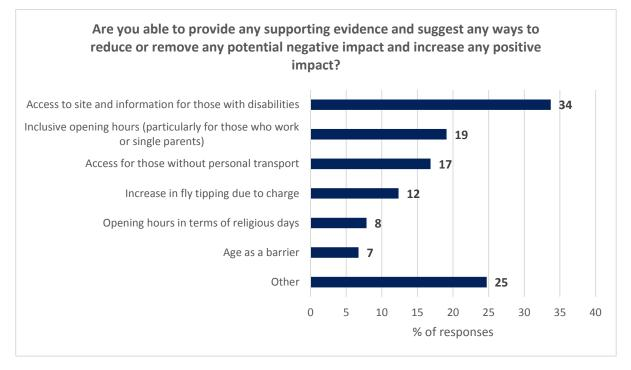
Section 4: Equality considerations

• Are there any positive or negative impacts relating to equalities that you believe that the County Council should take into account in the decision making process? Respondents: 899





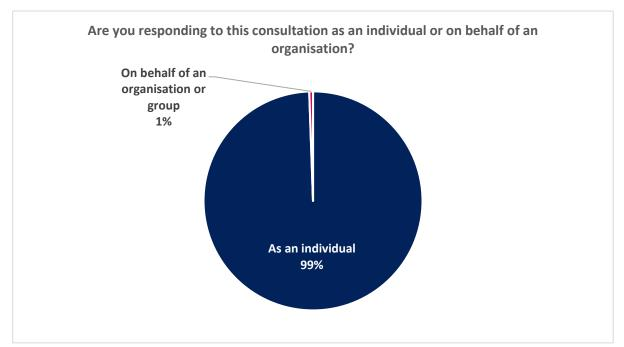
• Are you able to provide any supporting evidence and suggest any ways to reduce or remove any potential negative impact and increase any positive impact? Respondents: 89



For a full list of comments please see Appendix 1.

Section 5: Demographics

• Which of the following best describes you: Respondents: 908





• Age vs Gender Respondents: 855

